



# USB3.1-CM-BO-V2A

### 1. Description:


USB3.1-CM-BO-V2A is a simple USB3.1 Type C Male plug breakout board. It brings all 24 pins of a USB3.1 Type C Male connector to screw terminal blocks and headers for easy testing, prototyping and breadboard connection. For breadboard connections, user can use the two 12pin headers on both sides of the breakout board to connect to the front end of the breadboard for a steady connection.

#### 2. Features:

- All 24 pins of a USB3.1 Type C Male connector brought out to headers and screw terminal blocks
- Various connecting method chosen by users.
- 0.9"(22.86mm)X1.6"(30.48mm) board dimensions

#### 3. Parts:

- 1) 1pc X USB3.1-CM-BO-V2A PCB
- 2) 1pc X USB3.1 Type C Male Connector
- 3) 2pc X 12pin 0.1"(2.54mm) spacing terminal block
- 4) 1pc X 24pin 0.1"(2.54mm) header






Figure 1: Parts inside the kit (Note: the module is not assembled, user can decide which connector to use on the module.)




Figure 2: Example of connecting the USB3.1-CM-BO-V2A on a breadboard







Figure 3: USB3.1-CM-BO-V2A with headers



Figure 4: USB3.1-CM-BO-V2A with terminal blocks



Figure 5: Solid Mounting on prototype PCB

## Related products from eLabGuy:



USB3.1-CM-BO-V1AS



USB3.1-CM-BO-V1AV